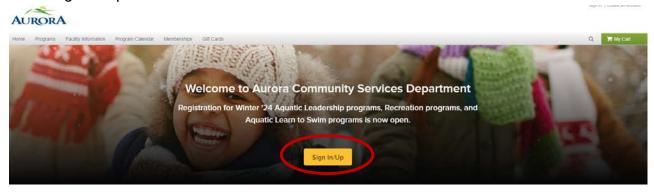


100 John West Way Aurora, Ontario L4G 6J1 (905) 727-3123 aurora.ca

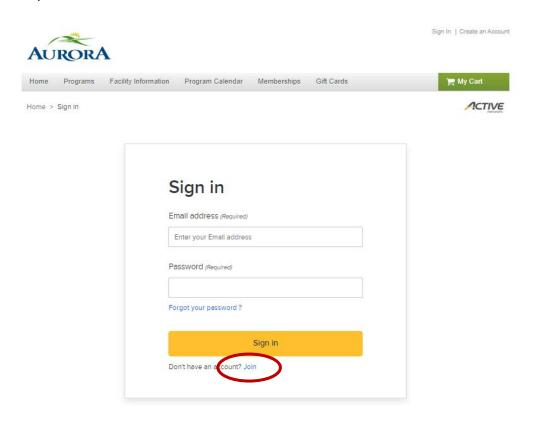
Town of Aurora ActiveNet How To Community Services

Create an Account on E-Play

- 1. Start by accessing our registration site: www.aurora.ca/eplay
- 2. Click 'Register Online' which will open another page.
- 3. Click 'Sign In/Up'.

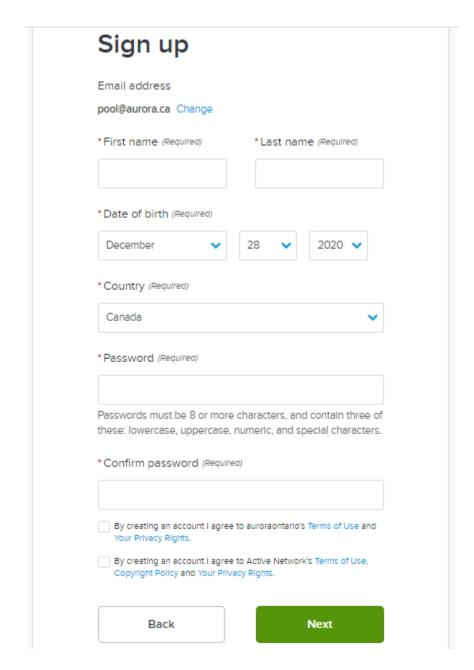


4. If you do not have an existing account, click 'Join' (located under the yellow signin button).



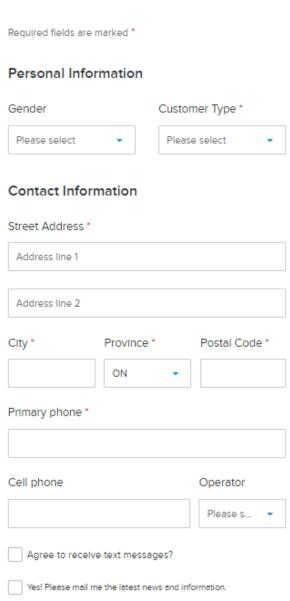
5. Enter your email address and click 'Next'.

- 6. Provide your account information. All required fields are denoted by a red asterisk (*). Create a secure password you will be able to remember.
- 7. You must check off the boxes to agree to the terms of use, copyright policy and your privacy rights to create an account.
- 8. Once this page is filled out, click 'Next'.



9. Fill in your personal and contact information. Required fields are denoted by a red asterisk (*).

Sign up



- 10. Fill in emergency contact information.
- 11. Once this is filled in click 'I'm not a robot'.
- 12. Click 'Create account' or 'Create account and add a family member' if you would like to add additional family members.

In case of emergency, contact:

Although not required, we strongly recommend specifying at least one emergency contact person.

Your emergency contact(s) should **NOT** be a contact within the same household, but rather an alternate contact in the local area.

PLEASE NOTE: The emergency contact is only contacted if we cannot reach the primary household contact (e.g. parent or guardian) that we already have on file.

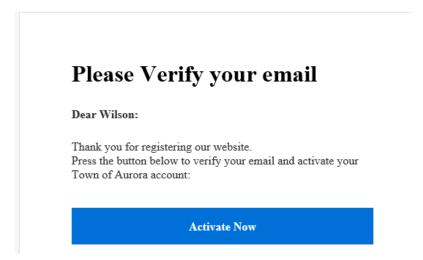
Emergency contact 1

First name *	Last name *	
Relationship *		
Area code *	Primary phone * Extension	
Area code *	Other phone * Extension	
	. [
I'm not a ro	reCAPTCHA Privacy * Terms	
Create account		
Create account and add a family member		
Alroady have an acc	ount2 Sign in	

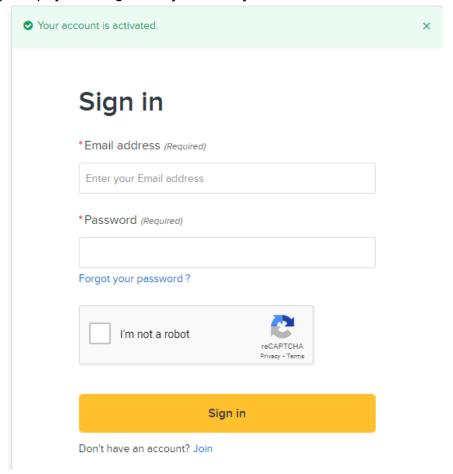
13. At this point, once all family members have been entered and/or you are complete, you will receive the following message:

Thank you!	
Your Active account has been created.	
Your login name is@gmail.com You will receive an email to activate your account.	
Tips: Remember to check your junk or spam folder or filters if you do not receive the verify email.	

14. Go into the email you provided when signing up and click on the 'Activate Now' button.



15. This will prompt you to sign in to your E-Play account.



16. You are now ready to register for Town of Aurora programs. Please visit – <u>"How to Register Online" –</u> for more information.

Need assistance or more information? We are here to help! Simply call, email or visit us in person.

Call: 905-726-4770 or 905-841-7529

Email: <u>rleisure@aurora.ca</u>

Visit one of our Recreation Facilities: Aurora Family Leisure Complex *or* Stronach Aurora Recreation Complex